How to Create A MyPaymentsPlus Student Account

To access your barcode register with mypaymentsplus at: https://www.mypaymentsplus.com/register myPayments

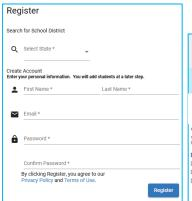


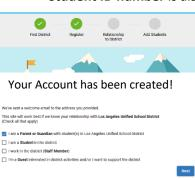
Now you have created your account.

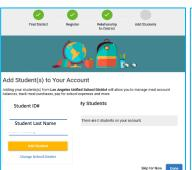
Provide the student ID# and last name.

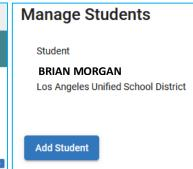
To add more students, select Add Student.

Student ID Number is on student report card, schedule, ID card or contact your school. **Student ID number** is also available on the Bar Code letter mailed to households.









How to Access Your Student Barcode

On phone or computer search for MyPaymentsPlus



Sign into your account



Select
Cafeteria
Account



Select Barcode Icon



Barcode ready for scan

