

STUDENT SCORE REPORT

Using Assessments to Help Students Learn

Dear Parent/Guardian of Juan Martinez:

LOCAL ID #: 9999999999 STUDENT #: 9999999999 GRADE: 5

 DATE OF BIRTH:
 04/01/2005

 TEST DATE:
 Spring 2015

հովիկերիներիներին

FOR THE PARENT/GUARDIAN OF: JUAN MARTINEZ 1234 MAIN STREET YOUR CITY, CA 12345

SCHOOL: California Middle School LEA: California Unified The 2015 California Assessment of Student Performance and Progress (CAASPP) included new tests in English language arts/literacy and mathematics. These new, online assessments replaced former tests in these subject areas to provide better information and help students learn.

New assessments are part of California's comprehensive plan for supporting high-quality teaching and learning, which includes more challenging academic standards in English language arts/literacy and mathematics designed to foster college and career readiness. This report shows Juan's achievement on these new tests. The scores should not be compared to results from the Standardized Testing and Reporting (STAR) program tests in these subject areas. Because this is the first year that all California students in grades 3-8 and 11 are taking these new tests, Juan's overall scores may be viewed as a basis from which to compare his performance in future years.

Additionally, children in grades 5, 8, or 10 took a science test. Juan's results on California's science assessment can be found on the back of this report.

For a complete picture of your child's progress, I encourage you to discuss these results with Juan's teacher(s).

Sincerely,

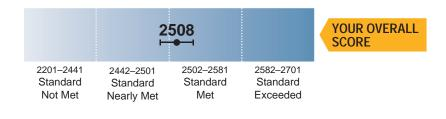
Tom Tonlateson

Tom Torlakson, State Superintendent of Public Instruction



Juan's Results on California's Assessments

ENGLISH LANGUAGE ARTS/LITERACY Juan's overall score is: **2508**

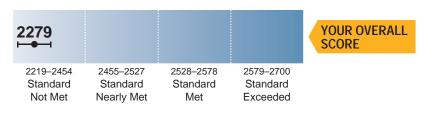


Juan met the achievement standard and demonstrated the knowledge and skills in English language arts/literacy needed for success in future coursework.

Juan's performance on the four areas that comprise this overall score can be seen on the back of this report.

MATHEMATICS

Juan's overall score is: 2279



Juan did not meet the achievement standard and needs substantial improvement to demonstrate the knowledge and skills in mathematics needed for success in future coursework.

Juan's performance on the three areas that comprise this overall score can be seen on the back of this report.

The bar around a score indicates the extent to which the score might have been different had the test been taken again.

More information about Juan's scores can be found on the back of this report.

To learn more about these tests, visit the CAASPP Summative Assessments Web page at http://www.cde.ca.gov/ta/tg/sa/sbacsummative.asp. Find complete results for schools, local education agencies (LEAs), and statewide at http://www.cde.ca.gov/ta/tg/sa/sbacsummative.asp. (SARC) on the CDE SARC Web page at http://www.cde.ca.gov/ta/tg/ca/ and your School Accountability Report Card (SARC) on the CDE SARC Web page at http://www.cde.ca.gov/ta/tg/ca/ and your School Accountability Report Card

Your Guide to Juan's California Assessment of Student Performance and Progress (CAASPP) Score Report

California Department of Education (CDE)

A New Kind of Test for Juan; a New Kind of Report for You

The CAASPP English language arts/literacy (ELA) and mathematics tests that Juan took in the spring more broadly reflect California's stateadopted content standards than California's old tests, with content that will be needed to prepare students for college and the 21st century job market. These new tests contain a wider variety of questions than traditional multiple-choice tests and include tasks and test items that require students to explain how they solve problems. The new tests allow students to demonstrate analytical writing, critical thinking, and problem solving skills along with their knowledge of facts in ELA and mathematics.

These new tests in ELA and mathematics also have a different scoring scale. Because they are based on different academic standards, these scores cannot be compared with scores from the Standardized Testing and Reporting (STAR) Program tests in ELA and mathematics.

These results are **one** measure of Juan's academic performance and provide limited information. Like any important measure of your child's performance, they should be viewed with other available information—such as classroom tests, assignments, and grades—and they may be used to help guide a conversation with Juan's teacher about how to progress in ELA and mathematics.

During this time of transition to new assessments, you will see additional changes in this report next year. California may also develop new assessments in other subjects, including, but not limited to science and history and social science aligned to state-adopted content standards.

Juan's Results on California's Assessments

The following chart provides a further breakdown of Juan's overall scores, represented on the front of this report. Each of the following areas may be represented as Above Standard, At or Near Standard, or Below Standard. To learn more about these tests, visit CAASPP Summative Assessments Web page at http://www.cde.ca.gov/ta/tg/sa/sbacsummative.asp.

ENGLISH LANGUAGE ARTS/LITERACY

Juan's overall score is: 2508

AREA	PERFORMANCE
Reading Demonstrating understanding of literary and non-fiction texts	Above Standard
Writing Producing clear and purposeful writing	At or Near Standard
Listening Demonstrating effective communication skills	At or Near Standard
Research/Inquiry Investigating, analyzing and	Below Standard

MATHEMATICS

Juan's overall score is: 2279

AREA	PERFORMANCE
Problem Solving & Modeling/Data Analysis	Above Standard
Using appropriate tools and strategies to solve real world and mathematical problems	
Concepts & Procedures Applying mathematical concepts and procedures	Below Standard
Communicating Reasoning Demonstrating ability to support mathematical conclusions	Below Standard

Juan's Results on California Standards Test

SCIENCE

presenting information

Juan's score is 267 - Far Below Basic



State target for all students

Juan's score of 267 is in the Far Below Basic level on California Standards Test for science.

To meet federal test requirements, California administered the California Standards Test for science to all students in grades 5, 8, and 10. This test is not aligned with California's recently adopted Next Generation Science Standards (NGSS). Assessments based on these standards are being developed.



STUDENT SCORE REPORT

Using Assessments to Help Students Learn

LOCAL ID #: **9999999999** STUDENT #: **9999999999** GRADE: **4**

DATE OF BIRTH: 04/01/2006 TEST DATE: Spring 2015

հովիսիվովորիվորիվ

FOR THE PARENT/GUARDIAN OF: EMILY JOHNSON 1234 MAIN STREET YOUR CITY, CA 12345

SCHOOL: California Elementary School LEA: California Unified Dear Parent/Guardian of Emily Johnson:

The 2015 California Assessment of Student Performance and Progress (CAASPP) included new tests in English language arts/literacy and mathematics. These new, online assessments replaced former tests in these subject areas to provide better information and help students learn.

New assessments are part of California's comprehensive plan for supporting high-quality teaching and learning, which includes more challenging academic standards in English language arts/literacy and mathematics designed to foster college and career readiness. This report shows Emily's achievement on these new tests. The scores should not be compared to results from the Standardized Testing and Reporting (STAR) program tests in these subject areas. Because this is the first year that all California students in grades 3-8 and 11 are taking these new tests, Emily's overall scores may be viewed as a basis from which to compare his performance in future years.

For a complete picture of your child's progress, I encourage you to discuss these results with Emily's teacher(s).

Sincerely,

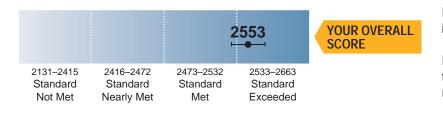
Tom Tonlateson

Tom Torlakson, State Superintendent of Public Instruction



Emily's Results on California's Assessments

ENGLISH LANGUAGE ARTS/LITERACY Emily's overall score is: 2553

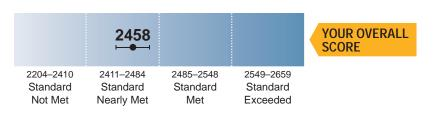


Emily exceeded the achievement standard and demonstrated advanced knowledge and skills in English language arts/ literacy needed for success in future coursework.

Emily's performance on the four areas that comprise this overall score can be seen on the back of this report.

MATHEMATICS

Emily's overall score is: 2458



Emily nearly met the achievement standard and may require further development to demonstrate the knowledge and skills in mathematics needed for success in future coursework.

Emily's performance on the three areas that comprise this overall score can be seen on the back of this report.

The bar around a score indicates the extent to which the score might have been different had the test been taken again.

More information about Emily's scores can be found on the back of this report.

To learn more about these tests, visit the CAASPP Summative Assessments Web page at http://www.cde.ca.gov/ta/tg/sa/sbacsummative.asp. Find complete results for schools, local education agencies (LEAs), and statewide at http://www.cde.ca.gov/ta/tg/sa/sbacsummative.asp. (SARC) on the CDE SARC Web page at http://www.cde.ca.gov/ta/tg/ca/ and your School Accountability Report Card (SARC) on the CDE SARC Web page at http://www.cde.ca.gov/ta/tg/ca/ and your School Accountability Report Card

Your Guide to Emily's California Assessment of Student Performance and Progress (CAASPP) Score Report

California Department of Education (CDE)

A New Kind of Test for Emily; a New Kind of Report for You

The CAASPP English language arts/literacy (ELA) and mathematics tests that Emily took in the spring more broadly reflect California's stateadopted content standards than California's old tests, with content that will be needed to prepare students for college and the 21st century job market. These new tests contain a wider variety of questions than traditional multiple-choice tests and include tasks and test items that require students to explain how they solve problems. The new tests allow students to demonstrate analytical writing, critical thinking, and problem solving skills along with their knowledge of facts in ELA and mathematics.

These new tests in ELA and mathematics also have a different scoring scale. Because they are based on different academic standards, these scores cannot be compared with scores from the Standardized Testing and Reporting (STAR) Program tests in ELA and mathematics.

These results are **one** measure of Emily's academic performance and provide limited information. Like any important measure of your child's performance, they should be viewed with other available information—such as classroom tests, assignments, and grades—and they may be used to help guide a conversation with Emily's teacher about how to progress in ELA and mathematics.

During this time of transition to new assessments, you will see additional changes in this report next year. California may also develop new assessments in other subjects, including, but not limited to science and history and social science aligned to state-adopted content standards.

Emily's Results on California's Assessments

The following chart provides a further breakdown of Emily's overall scores, represented on the front of this report. Each of the following areas may be represented as Above Standard, At or Near Standard, or Below Standard. To learn more about these tests, visit CAASPP Summative Assessments Web page at http://www.cde.ca.gov/ta/tg/sa/sbacsummative.asp.

ENGLISH LANGUAGE ARTS/LITERACY

Emily's overall score is: 2553

AREA	PERFORMANCE
Reading Demonstrating understanding of literary and non-fiction texts	Above Standard
Writing Producing clear and purposeful writing	At or Near Standard
Listening Demonstrating effective communication skills	At or Near Standard
Research/Inquiry	Below Standard

Investigating, analyzing and presenting information

MATHEMATICS

Emily's overall score is: 2458

AREA	PERFORMANCE
Problem Solving & Modeling/Data Analysis	Above Standard
Using appropriate tools and strategies to solve real world and mathematical problems	
Concepts & Procedures Applying mathematical concepts and procedures	Below Standard
Communicating Reasoning Demonstrating ability to support mathematical conclusions	Below Standard

A Comprehensive Plan for Student Success

These new assessments are just one part of California's comprehensive plan for supporting high-quality teaching and learning. The plan also includes higher academic standards, more decision-making in the hands of schools and communities, and more resources dedicated to schools and students with the greatest needs.

Gradually, California is providing more support for teachers, more resources for students and more access to technology. As a result, exciting changes have begun to take place. Along with reading to follow a story, students are learning to read to cite evidence and draw logical conclusions. They are learning to use math to solve real-world problems rather than merely pick out the right multiple-choice answer.

Making these changes will take time and effort, but they are designed to help students succeed in the long run and achieve their dreams of college and a career. Find out more at your child's school, or online at http://www.cde.ca.gov.



STUDENT SCORE REPORT

Using Assessments to Help Students Learn

LOCAL ID #: 9999999999 STUDENT #: 9999999999 GRADE: 11

DATE OF BIRTH: 04/01/1999 TEST DATE: Spring 2015

FOR THE PARENT/GUARDIAN OF: CHEN GUAN-YU 1234 MAIN STREET YOUR CITY, CA 12345

SCHOOL: California High School LEA: California Unified Dear Parent/Guardian of Chen Guan-Yu:

The 2015 California Assessment of Student Performance and Progress (CAASPP) included new tests in English language arts/literacy and mathematics. These new, online assessments replaced former tests in these subject areas to provide better information and help students learn.

New assessments are part of California's comprehensive plan for supporting high-quality teaching and learning, which includes more challenging academic standards in English language arts/literacy and mathematics designed to foster college and career readiness. This report shows Chen's achievement on these new tests. The scores should not be compared to results from the Standardized Testing and Reporting (STAR) program tests in these subject areas. Because this is the first year that all California students in grades 3-8 and 11 are taking these new tests, Chen's overall scores may be viewed as a basis from which to compare his performance in future years.

For a complete picture of your child's progress, I encourage you to discuss these results with Chen's teacher(s).

Sincerely,


Tom Tonlateson

Tom Torlakson, State Superintendent of Public Instruction



Chen's Results on California's Assessments

ENGLISH LANGUAGE ARTS/LITERACY Chen's overall score is: 2602

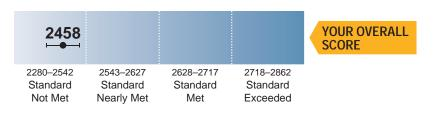


Chen met the achievement standard and demonstrated the knowledge and skills in English language arts/literacy needed for success in entrylevel credit-bearing college coursework after high school.

Chen's performance on the four areas that comprise this overall score can be seen on the back of this report.

MATHEMATICS

Chen's overall score is: 2458



Chen did not meet the achievement standard and needs substantial improvement to demonstrate the knowledge and skills in mathematics needed for success in entry-level credit-bearing college coursework after high school.

Chen's performance on the three areas that comprise this overall score can be seen on the back of this report.

The bar around a score indicates the extent to which the score might have been different had the test been taken again.

More information about Chen's scores can be found on the back of this report.

To learn more about these tests, visit the CAASPP Summative Assessments Web page at http://www.cde.ca.gov/ta/tg/sa/sbacsummative.asp. Find complete results for schools, local education agencies (LEAs), and statewide at http://www.cde.ca.gov/ta/tg/sa/sbacsummative.asp. (SARC) on the CDE SARC Web page at http://www.cde.ca.gov/ta/tg/ca/ and your School Accountability Report Card (SARC) on the CDE SARC Web page at http://www.cde.ca.gov/ta/tg/ca/ and your School Accountability Report Card

Your Guide to Chen's California Assessment of Student Performance and Progress (CAASPP) Score Report

California Department of Education (CDE)

A New Kind of Test for Chen; a New Kind of Report for You

The CAASPP English language arts/literacy (ELA) and mathematics tests that Chen took in the spring more broadly reflect California's stateadopted content standards than California's old tests, with content that will be needed to prepare students for college and the 21st century job market. These new tests contain a wider variety of questions than traditional multiple-choice tests and include tasks and test items that require students to explain how they solve problems. The new tests allow students to demonstrate analytical writing, critical thinking, and problem solving skills along with their knowledge of facts in ELA and mathematics.

These new tests in ELA and mathematics also have a different scoring scale. Because they are based on different academic standards, these scores cannot be compared with scores from the Standardized Testing and Reporting (STAR) Program tests in ELA and mathematics.

These results are **one** measure of Chen's academic performance and provide limited information. Like any important measure of your child's performance, they should be viewed with other available information—such as classroom tests, assignments, and grades—and they may be used to help guide a conversation with Chen's teacher about how to progress in ELA and mathematics.

During this time of transition to new assessments, you will see additional changes in this report next year. California may also develop new assessments in other subjects, including, but not limited to science and history and social science aligned to state-adopted content standards.

Chen's Results on California's Assessments

The following chart provides a further breakdown of Chen's overall scores, represented on the front of this report. Each of the following areas may be represented as Above Standard, At or Near Standard, or Below Standard. To learn more about these tests, visit CAASPP Summative Assessments Web page at http://www.cde.ca.gov/ta/tg/sa/sbacsummative.asp.

ENGLISH LANGUAGE ARTS/LITERACY

Chen's overall score is: 2602

AREA	PERFORMANCE
Reading Demonstrating understanding of literary and non-fiction texts	Above Standard
Writing Producing clear and purposeful writing	At or Near Standard
Listening Demonstrating effective communication skills	At or Near Standard
Research/Inquiry Investigating, analyzing and presenting information	Below Standard

MATHEMATICS

Chen's overall score is: 2458

AREA	PERFORMANCE
Problem Solving & Modeling/Data Analysis	Above Standard
Using appropriate tools and strategies to solve real world and mathematical problems	
Concepts & Procedures Applying mathematical concepts and procedures	Below Standard
Communicating Reasoning Demonstrating ability to support mathematical conclusions	Below Standard

Grade 11 – Early Assessment Program Status

The California State University (CSU) and participating California Community Colleges (CCCs) will use the English language arts/literacy and mathematics assessments of the CAASPP System to determine Chen's 2015 EAP status, which will provide an indicator of Chen's predicted readiness to take college-level English and mathematics courses when Chen begins college.

The CAASPP overall score for English language arts/literacy and mathematics on the front of this report may be used to provide an early indicator of Chen's readiness for college-level coursework, as described below.

Standard Exceeded: Ready for English and/or mathematics college-level coursework.	Standard Met: Conditionally Ready for English and/or mathematics college-level coursework.
Standard Nearly Met: Not yet demonstrating readiness for English and/or mathematics college-level coursework.	Standard Not Met: Not demonstrating readiness for English and/or mathematics college-level coursework.

Review the information at http://CSUSuccess.org/ to see how this information can help avoid the need for additional testing upon entering a CSU or CCC.